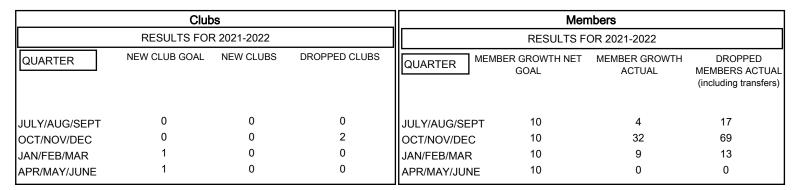
MONTHLY MEMBERSHIP PROGRESS REPORT

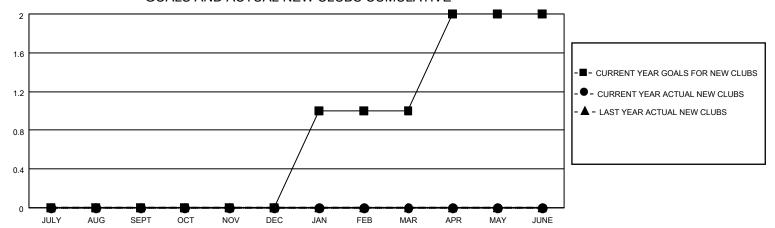
LOCATION MASSACHUSETTS

District 33 N

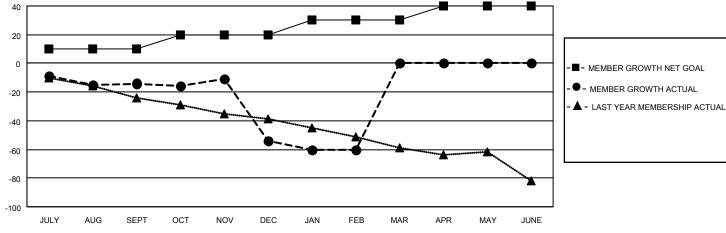
Results as of:	2/28/2022
----------------	-----------



GOALS AND ACTUAL NEW CLUBS CUMULATIVE



GOALS AND ACTUAL MEMBERS CUMULATIVE



DROPPED CLUBS: 2		16 CLUBS OF 39 ADDED 1 OR MORE NEW MEMBERS	GENDER DISTRIBUTION	
		WORLE NEW WEWBERG	MALE	660 (61.11%)
			FEMALE	420 (38.89%)
DROPPED MEMBERS			NON BINARY	0 (0.00%)
			PREFER NOT TO ANSWER	0 (0.00%)
DECEASED	22			
CLUB CANCELLED	35	CLICK HERE FOR CUMULATIVE	TOTAL FAMILY UNIT MEMBERS 143	
OTHER	42	MEMBERSHIP DATA		
TOTAL	99		FAMILY MEMBERS PAYING HALF DUES 73	